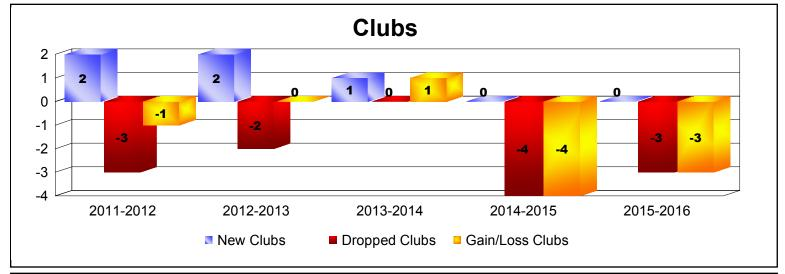
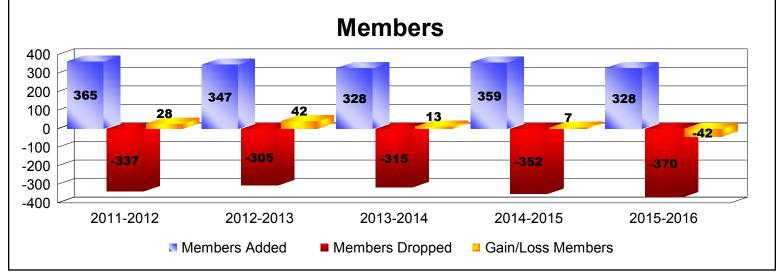
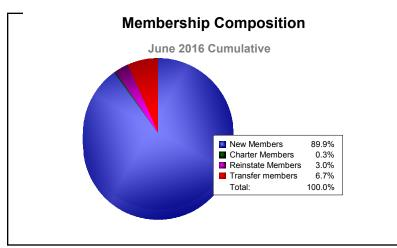
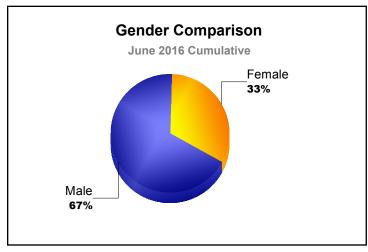
District 2 X1 As of June 2016 Cumulative

Year	New Clubs	Dropped Clubs	Gain/ Loss Clubs	New Members	Charter Members	Reinstate Members	Transfer Members	Total Member Added	Total Members Dropped	Gain/ Loss Members
2011-2012	2	-3	-1	248	58	39	20	365	-337	28
2012-2013	2	-2	0	245	88	4	10	347	-305	42
2013-2014	1	0	1	234	42	41	11	328	-315	13
2014-2015	0	-4	-4	301	5	35	18	359	-352	7
2015-2016	0	-3	-3	295	1	10	22	328	-370	-42
Average	1	-2	-1	265	39	26	16	345	-336	10









MBR0065 Page 1 of 1 9/15/2016 10:40:55AM